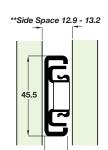
## **Hold-in feature**

#### Full Extension

### Soft Close Drawer Runners, Full **Extension with Disconnect**

- For use in application such as small and medium cabinets, desk and kitchen drawers where a full extension soft closing runner is required
- Side mounted
- Please note maximum drawer width to be used
- \*35kg carrying capacity
- Hold-in feature holds the closed drawer in
- Front disconnected by pressing lever for draw-
- er removal

  Zinc plated steel Correct dimension is 300 mm



HÄFEL

(runner thickness) \*\*For optimum performance allow between +0.2mm and +0.5mm over the nominal runner thickness, for the side space.

#### Dim B Dim C Dim D Installed Dim E Cat. No. Extension Max. drawer Dim A length length width ±3 mm mm 350 mm 300 mm 350 mm 128 223.5 105 432.44.735 400 mm 400 mm 400 mm 180 273.5 105 432.44.740 450 mm 450 mm 450 mm 318.5 160 432.44.745 \_ 224 500 mm 500 mm 500 mm 224 278 369.5 160 432.44.750 550 mm 550 mm 550 mm 224 320 421.5 160 432.44.755 432.44.760 600 mm 600 mm 600 mm 224 384 447 160





Order qty: 1 pair

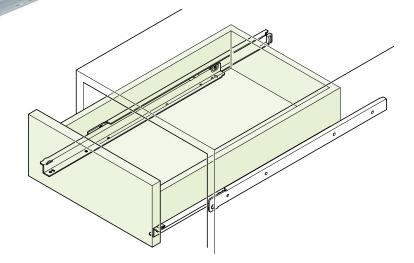


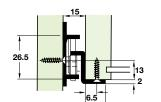
# Drawer runners, single extension

- · Base mounting
- 40 kg capacity
- · Self-closing
- · Roller action, cabinet and drawer profiles have one chrome plated steel ball bearing
- Stay closed feature holds the closed drawer
- Stainless steel is ideally suited to specialist applications such as catering or the medical industry
- · Stainless steel

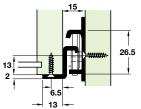
Installed	Extension	
length 1	length 2	Cat. No.
400 mm	300 mm	423.60.040
450 mm	350 mm	423.60.045
500 mm	400 mm	423.60.050
550 mm	450 mm	423.60.055
600 mm	500 mm	423.60.060
650 mm	550 mm	423.60.065
700 mm	580 mm	423.60.070
750 mm	630 mm	423.60.075

Order qty: 1 pair





Extension length 2



"CH-FF 2010, HUK. Dimensional data not binding. We reserve the right to after specifications without notice.



Installed length 1